

Casella *dB*adge Personal Sound Exposure Meter



Designed to make personal noise exposure measurements with confidence!

The *dB*adge Series comprises of the *dB*adge and *dB*adge 'Plus'. The *dB*adge Series is ideal for personal noise exposure measurements around the workplace. By using the latest digital technology, the *dB*adge Series achieves new standards of performance levels in noise dosimetry.

Applications

- Measuring personal noise exposure
- · Assessing and monitoring noise in the workplace
- Ensuring compliance with Workplace Noise Regulations
- Selection of effective hearing protection (dBadge 'Plus')
- Measurements according to ISO9612: 2009, OSHA 29 CFR 1910.95

Key features

- Compact, rugged (rubber overmoulded) design weighs only 71g
- No cables to damage or get in the way
- Measures and logs all workplace noise parameters
- 28 hour battery life, fully charges in 90 minutes
- · Integrated display and visual exposure alarm
- Simple auto-calibration function
- Comprehensive software package
- · 'Pro' mode displays dose and projected dose values
- Run duration timers
- Intrinsically safe models available for use in hazardous atmospheres
- Simultaneous 'C' and 'A' weighted measurements on the *dB*adge 'Plus'



The *dB*adge design eliminates cables, unlike traditional dosimeters, and weighs only 71g. No other external equipment is needed to operate the *dB*adge Series. It is simply operated by the 2 keys on the side of the instrument.

Battery life and memory capacity are sufficient to perform many consecutive shift measurements without charging or downloading. Recharging the integral NiMH battery can be achieved in 90 minutes. A variety of mounting options are available for all types of working conditions, making the *dB*adge Series very easy to fit to the shoulder of the employee and comfortable to wear.

The *dB*adge model has additional functionality to measure the time history of noise levels on top of these cumulative levels, which can later be graphed on the PC Software. The *dB*adge 'Plus' model is also available which measures simultaneous 'C' and 'A' weighted Leq measurements as additional functionality. These can then be used to calculate the effectiveness of hearing protection by either the SNR or HML method further increasing the applications for this innovative product. For any model no set-up is required so there is no risk of measuring the wrong parameters.



Built in Display

- Display shows measurement status and data
- · Unique LED action level alarm function
- 'Fuel gauge' display for memory and battery information
- 1 minute values of average and peak noise levels stored
- 'Pro' mode enables projected exposure values to be displayed

The *dB*adge Series is the first compact noise badge product to be designed with a display. This internal display makes it easy to perform calibration, provides status information and shows key measured data. The *dB*adge has a unique 'fuel gauge' to display memory and battery status, ensuring the exact remaining battery and memory capacity can be viewed on the display. Also a unique feature of the *dB*adge is the alarm function. An ultra-bright LED on the *dB*adge gives a visual indication of when exposure action levels have been exceeded by flashing at different rates. These action levels can be configured via the Insight software and used to instantly see if noise control or hearing protection measures are needed. The alarm function can be switched on or off via the *dB*adge keys.



CASELLA

dBADGE

'Fuel gauge' display for memory and battery information

In addition to noise exposure parameters, the time history of the noise is logged in 1 minute values of both the average noise level and the peak value for subsequent analysis of how the noise exposure has occurred. This data can be viewed and analysed via Insight software.

'Pro' mode, available on CEL-350 and CEL-352 models, allows additional exposure values to be displayed. For EU regulations LEX,8h and Projected LEX,8h are displayed; for US regulations TWA, Projected TWA and percentage dose values are displayed. The screen can of course be locked so the operator cannot see any noise parameters, removing the temptation to tamper with results!

Simple 2 key operation

- Unique automatic calibration function
- Lockable keys and display
- · Easy to mount on employees' shoulder

The *dB*adge Series is quick and easy to operate. After switching the *dB*adge on, place the calibrator over the microphone and the *dB*adge Series will auto-calibrate, and store the calibration data and time, ensuring accurate and validated results. The unique design of the windshield ensures it can be securely clipped into place to give protection in dusty environments and prevent air movement affecting the measurement. The *dB*adge can be started and the keypad locked before being placed on the shoulder of the employee.

Overall, a measurement can be started within seconds of switching the *dB*adge on. At the end of the measurement run, simply unclip the *dB*adge. The data can be viewed on the easy to read graphic display to ensure the noise measurement was valid. Consecutive measurements can be taken without the need to charge or download the *dB*adge.



Casella Insight Data Management Software



- Store results in simple tree structured database, by person, place or process etc.
- Automatically colour codes results for exceeded noise action levels
- Graphical display and analysis of noise time history
- Automatic report generation
- Data can easily be exported to other applications

The *dB*adge downloads to a PC automatically using Casella Insight software, simply by pointing the *dB*adge at the infra-red download cable provided. Once downloaded, data can be stored under an employees' name, location or process so that a database of noise exposures can be built up.

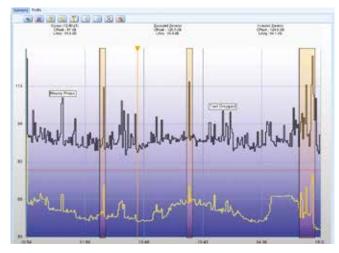
An automatic colour coding system can be used to highlight which employees have been exposed to specific noise action levels. Graphs can be analysed by adding zones (shown right) which subsequently provides exposure levels inside and outside these zones. This allows the exclusion of extraneous events, breaks etc. to provide comparative exposure calculations. Any exclusion zones added to data are retained with the data file.

Data can be viewed according to different measurement protocols, either ISO (Europe) or OSHA (USA). Alternatively the data displayed can be customised to a specific users own requirements.

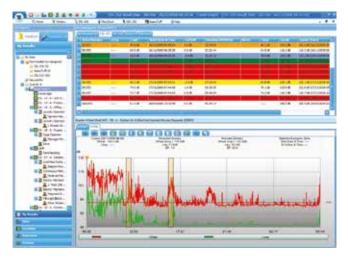
For larger organisations, data can be shared with colleagues anywhere in the world with the inbuilt import and export feature. A 'backup database' feature is also included allowing data to be stored on a secure drive within you company, therefore preventing the loss of valuable data.

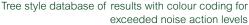
Report templates provided with the software can be customised and saved, so that user-defined reports can be easily generated. Reports can summarise the required dose data and any information about the employees' working day, together with the logged time history of noise exposure throughout the day. This useful feature ensures exposure data is presented concisely without having copy data to any other software package to produce reports.

Casella Insight Data Management Software has many other features, such as the ability to be used with other Casella instruments, for further details please see Casella Insight data sheet.



Graphical analysis of noise time history







An example of a run report

Variety of Mounting Options

- Safe and secure
- Comfortable for the wearer
- Can be fitted to all clothing types

The choice of mounting clips, ensures that through it's combined light weight and size, the *dB*adge is both unobtrusive and comfortable to wear on the shoulder. The *dB*adge is supplied with both the crocodile clips (fitted) and the pin clip; an alternative hard hat mounting kit is available.

Mounting Options:

- CEL-6351 Pin Kit
- CEL-6352 Crocodile Clip Kit
- CEL-6354 Hard Hat Kit





Mounted on a hard hat using CEL-6354

dBadge with CEL-6352 Crocodile Clip Kit

CASELLA

dBADGE

Intelligent Fast Charging System

- Full charge gives the dBadge a 28 hour operating time
- Fully charges in 90 minutes
- · Charger units can be linked together
- Single mains supply can supply up to 12 *dB*adge units
- Visual display of charge progress with unique 'fuel gauge'



Due to the battery technology and intelligent charging method used, the *dB*adge unit does not have to be continually on charge. The standard 3-way charger can be used to manage many *dB*adge units.

When placed on the charger, the *dB*adge will display a 'fuel gauge' which shows how much operating capacity, in hours, is currently held in the batteries. When fully charged, the blue LED on the front of the *dB*adge illuminates.

The *dB*adge does not have to be fully charged prior to use. A 30 minute charge will give an operating time of greater than 8 hours, enough for a typical working day.

A single CEL-6362 3-way charger is required. The number of charging points can be increased using the CEL-6363 3-way charger extension kit. Up to 12 *dB*adge units can be charged in this way.

The CEL-6362 3-way charger with 1 dBadge

Measurements Kits

- Standard kits of 1 and 10 units
- Additional *dB*adges can be added to make any quantity of kit
- Robust kit case holds up to 10 dBadges and accessories

*dB*adge measurement kits are available with various quantities of *dB*adges and include all items necessary for workplace noise dosimetry measurements. Each kit is complete with the appropriate number of *dB*adge units, as well as a CEL-120/2 Acoustic Calibrator, infra-red download cable, 3-way charger, and power supply. The *dB*adges and the CEL-120/2 Acoustic Calibrator are supplied with calibration certificates.



A typical measurement kit

For software to go with the *dB*adge kits, please refer to Casella Insight data sheet.

MEASUREMENT KIT PART NUMBERS

CEL-350 dBadge KITS

Standard Kits	I.S. Kits	
CEL-350/K1	CEL-350/IS/K1	dBadge Measurement Kit with 1x dBadge and 3-way charger
CEL-350/K10	CEL-350/IS/K10	dBadge Measurement Kit with 10x dBadge and 2x 3-way chargers

CEL-352 dBadge 'PLUS' KITS

Standard Kits	I.S. Kits	
CEL-352/K1	CEL-352/IS/K1	dBadge 'Plus' Measurement Kit with 1x dBadge 'Plus' and 3-way charger
CEL-352/K10	CEL-352/IS/K10	dBadge 'Plus' Measurement Kit with 10x dBadge 'Plus' and 2x 3-way charger

Kits include: CEL-35X(/IS) *dB*adge(s). Where 'X' represents model variant. CEL-120/2 Acoustic Calibrator, CEL-6355 kit case, 193200B Infra-red to USB (PC) download cable, CEL-6352 crocodile clip mounting kit, CEL-6351 pin mounting kit, CEL-6362 3-way charger and 1x CEL-6363 3-way charger extension unit on CEL-35X/K10, HK111 screwdriver for changing mounting clips. All kits include calibration certificates for the *dB*adge(s) and CEL-120 Acoustic Calibrator.

Intrinsically Safe (I.S.) models

An Intrinsically Safe version of the dBadge is available meeting the requirements of ATEX EEx ia I M1, EEx ia IIC T2 II 1 G, certificate number 07ATEX2032X and IECEx Ex ia I Ma, Ex ia IIC T2, certificate number IECEx SIR 11.0063X. FM American and Canadian approvals are to Class 1, Division 1, Groups A, B C, D, temperature classification T2. This makes the I.S. dBadge particularly suitable for use in hazardous areas such as mines, printing works, petrochemical plants and other areas that require safe monitoring instruments. The part number for the I.S. version is CEL-35X/IS, where X represents the model variant.



CASELLA


dBADGE



The Selection of Hearing Protection

- · Simultaneous measurement of 'C'and 'A' weighted levels
- Used to calculate the effectiveness of hearing protection
- The SNR or HML method can be used

The *dB*adge 'Plus' simultaneously measures L_{ceq} , and L_{Aeq} . The Single Number Rating (SNR) and High, Medium, Low (HML) values are provided by hearing protection manufacturers for all their PPE. The L_{ceq} , and/or the L_{Aeq} , are used in conjunction with these values to calculate the dB value at the ear via simple internationally recognised calculations.





Technical Specification

recinical opecini	oution	Measured Parameters:		
Linear operating range:	65.0 to 140.3dB RMS	ISO:	L_{Aeq} , L_{Cpeak} , $L_{AEX,8h}$, Projected $L_{AEX,8h}$,	
Peak measurement range:	95.0 to 143.3dB Peak		Pa ² Hours Projected %dose (Q=3)	
Frequency weightings RMS:	A (and 'C' on CEL-352)	OSHA:	L _{Aavg} (Q=5), L _{Zpeak} , L _{ASmax} ,	
Frequency weightings Peak:	C, A, Z (Linear)		%dose (Q=5), TWA , Projected	
Time weightings:	Slow, Fast & Impulse		TWA, %dose, Projected	
Amplitude weightings:	Q=3 & Q=5		%dose (Q=5)	
Selectable thresholds:	2 (70 to 90dB), selectable in 1dB steps	General:	L _{AFmax} , L _{AFmin} , L _{ASmin} (via insight)	
Selectable criterion: 1 (70 to 90dB), selectable in 1dB steps		L _{Aleq} , L _{Almax} , L _{Almin} ,		
Memory capacity:	(180 Hours of measurements)	Time history:	L _{Aeq} , L _{Zpeak} , L _{Cpeak} ,	
Default modes:	ISO or OSHA		L _{Aavg} (Q=5) Stored as 1 minute	
Calibration information:	Calibration dates, times and levels		values (except CEL-350L)	
Run duration timer:	Selectable up to 12 hours in 30min intervals		Note: dose values (L _{AEX,8h} , & TWA)	
Security:	Lock via keys		are only shown when 'Pro' mode is	
Power supply:	Internal NiMH cells		enabled on CEL-350 and CEL-352	
Battery life:	28 Hours run capacity	dBadge 'Plus':	models.	
Size mm (in): 80x47x52 (3.1x1.8x2.0) inc windshield		6		
Weight g (oz):	71g (2.5)	Simultaneous measurement of L_{Ceq} , and L_{Aeq} , together with calculated L_{Ceq} - L_{Aeq} , used for the selection of hearing		
Data storage:	Non-volatile, 10 years of storage	protection	-Ceq-LAeq, used for the selection of hearing	
Display:	Graphic LCD 96 x 26 pixels	protection		
Output (PC):	Infra-red to USB (PC) cable to Insight Software	Storage:	All parameters	
			simultaneously stored	
Applied Standards:		Environmental Conditions:		
IEC 61252:2002 Personal Sound Exposure Meters		In storage:	Temperature: -10 to +50°C,	
ANSI S1.25:1991 Personal Noise Dosimeters		Humidity:	30 to 95% RH	
Casella have a continuous product improvement policy and therefore reserve			(non-condensing)	
the right to change the specification without notice.		In operation:	Temperature: 0 to +40°C	

ORDERING INFORMATION

CEL-350	dBadge Personal Sound Exposure Meter
CEL-350/IS	I.S. dBadge Personal Sound Exposure Meter
CEL-352	dBadge 'Plus' Personal Sound Exposure Meter
CEL-352/IS	I.S. dBadge 'Plus' Personal Sound Exposure Meter
CEL-6362	3-Way Charger (inc PC18 power supply)
CEL-6363	3-Way Charger Extension (inc C6359/0.2)
CEL-120/2	Class 2 Acoustic Calibrator
CEL-6355	Kit Case for 10x dBadges

193200B	Infra-red to USB (PC) Download Cable
CEL-6351	Pin mounting kit (5 pack)
CEL-6352	Crocodile clip mounting kit (5 pack)
CEL-6356	Spare windshield assembly
C6359/0.2	Spare lead for connecting CEL-6362 to CEL-6363
HK111	Spare screwdriver for changing mounting clips

For software to go with the *dB*adge, please refer to Casella Insight data sheet.

SELECT YOUR dBADGE MODEL	CEL-350	CEL-352
Cumulative Dose Data	Yes	Yes
Time History Profiling	Yes	Yes
HML Parameters for the Selection of Hearing Protection		Yes

Casella

Regent House, Wolseley Road, Kempston, Bedford, MK42 7JY. United Kingdom Tel: +44 (0) 1234 844100 Fax: +44 (0) 1234 841490 Email: info@casellameasurement.com http://www.casellasolutions.com

Ideal Industries India Pvt.Ltd.

229-230, Spazedge, Tower -B Sohna Road, Sector-47, Gurgaon-122001, Haryana (India) Tel: +91 124 4495100 E-mail: Casella.Sales@ideal-industries.in

Casella Inc. a subsidiary of Ideal Industries, Inc.

415 Lawrence Bell Drive, Unit 4 Buffalo, NY 14221, USA Toll Free: (800) 366-2966 Tel: (716) 276 3040 Fax: (716) 276 3043 Email: info@casellaUSA.com

Ideal Industries China

Room 1702, Citychamp Building, No.12 Tai Yang Gong Zhong Lu, Chao Yang District, Beijing 100028, China Tel: 8610-85183141 Fax: 8610-84298061 Email: info@casellameasurement.cn Distributed By

SM06007 v3.0

